resideo Filter Combinations

Braukmann MiniPlus FK06

Filter combination

APPLICATION

MiniPlus FK06 rinsable filter combinations ensure a continuous supply of filtered water. The fine filter prevents the ingress of foreign bodies, for example rust particles, strands of hemp and grains of sand and thus reduces the probability of corrosion. The accumulation of foreign particles in the base of the filter bowl can be easily removed by rinsing the filter. The pressure reducing valve prevents over-pressure damage and reduces the water consumption. The appliances correspond to DIN/DVGW requirements Compact in size, these filters were designed to fit where space is limited.

APPROVALS

DVGW

SPECIAL FEATURES

- The set pressure is directly indicated on the set point scale
- The adjustment spring is not in contact with the drinking water
- The valve insert is of high-quality synthetic material and can be fully exchanged
- Filtered water supplied even during reverse rinsing
- Inlet pressure balancing no influence on outlet pressure by fluctuating inlet pressure
- Shock resistant clear synthetic material filter bowl enables easy checking of filter contamination
- Filter and complete filter bowl are replaceable
- ACS certified
- All materials are KTW approved
- Approved by TÜV LGA for low noise, Group 1 without limitations




TECHNICAL DATA

Media						
Medium:	Drinking water					
Connections/Sizes						
Connection sizes:	1/2" - 11/4"					
Pressure values						
Max. operating pressure:	16 bar					
Inlet pressure:	max. 16 bar					
Outlet pressure:	1.5 - 6 bar					
Operating temperatures						
Max. operating temperature medium accord. to EN 1567 (Plastic filter bowl):	30 °C AA					
Max. operating temperature medium (10 bar/Metal filter bowl):	70 °C AAM					
Specifications						
Installation position:	Horizontal with filter bowl downwards					

Note: The filter is constructed for drinking water installations. In case of a process water application the filter has to be proven individually.

CONSTRUCTION



METHOD OF OPERATION

The filter combination integrates a pressure reducing valve and a rinsable fine filter cartridge in one appliance.

During normal operation, water flows through the filter mesh to the body outlet. To rinse the filter, the ball valve is opened which discharges the dirt particles. A continous supply of filtered water is available also during the rinse cycle.

The integrated pressure-reducing valve functions according to the force comparison principle. This means, in the pressure-free state, the spring pushes downwards and the valve opens. If pressure builds up in the pressure-reducing valve of the downstream line, this acts on the membrane in a way that closes against the spring force. Pressure fluctuations on the front side do not influence the back pressure.

TRANSPORTATION AND STORAGE

Keep parts in their original packaging and unpack them shortly before use.

The following parameters apply during transportation and storage:

Parameter	Value
Environment:	clean, dry and dust free
Min. ambient temperature:	5°C
Max. ambient temperature:	55 °C
Min. ambient relative humidity:	25 % *
Max. ambient relative humidity:	85 % *

^{*}non condensing

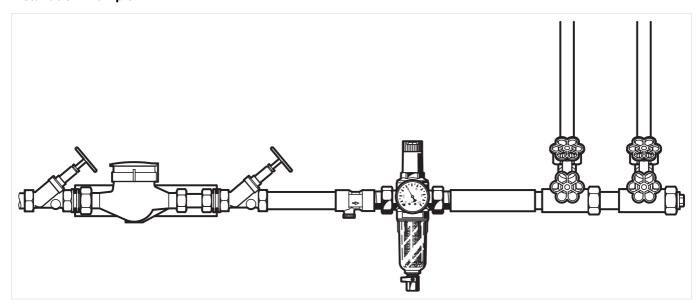
INSTALLATION GUIDELINES

Setup requirements

- Install in horizontal pipework with filter bowl downwards
 - This position ensures optimum filter efficiency
- Install shut-off valves
- These filters are armatures which need to be maintained regularly
- Ensure good access
 - Degree of contamination can be easily seen with clear filter bowl
 - Simplifies maintenance and inspection

- The installation location should be protected against frost.
- Related to the EN 806-2 it is recommended to install the filter immediately after the water meter
- In order to avoid flooding, it is recommended to arrange a permanent, professionally dimensioned wastewater connection

Installation Example

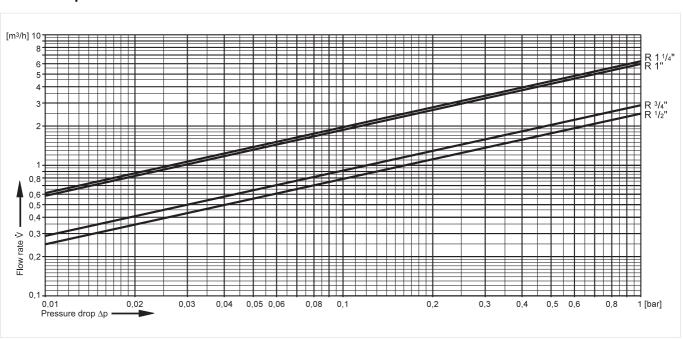


TECHNICAL CHARACTERISTICS

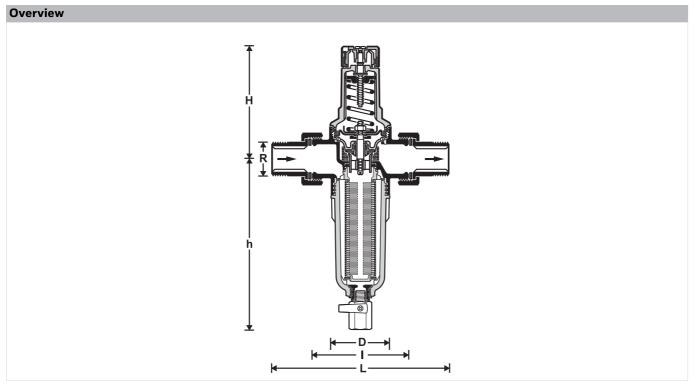
kvs-Values

Connection sizes:	15	20	25	32
k_{vs} -value (m ³ /h):	2.5	2.9	6.0	6.2

Pressure drop characteristics



DIMENSIONS



Parameter	Values				
Connection sizes:	R	1/2"	3/4"	1"	11/4"
Nominal size diameter:	DN	15	20	25	32
Dimensions:	L	140	160	180	197
	1	80	90	100	105
	Н	89	89	111	111
	h	156	156	180	180
	D	54	54	61	61
Weight:	kg	0.7	1.0	1.5	1.7
DVGW registration number:		NW-9311CM0410			-

Note: All dimensions in mm unless stated otherwise.

ORDERING INFORMATION

The following tables contain all the information you need to make an order of an item of your choice. When ordering, please always state the type, the ordering or the part number.

Options

The filter combination is available in the following sizes: $^{1}/_{2}$ ", $^{3}/_{4}$ ", 1" and $1^{1}/_{4}$ ".

- standard
- not available

		FK06AA
Connection type:	Threaded union connectors, filter mesh size 100 µm	•

Note: ... = space holder for connection size

Note: Ordering number example for 1" and type AA valve: FK06-1AA $\,$

Accessories

	Description		Dimension	Part No.		
	M07M	Pressure gauge				
2 8 8 10 10 10 10 10 10 10 10 10 10 10 10 10		Housing diameter 63 mm, rear connection thread G ¹ / ₄ "				
		Range: 0 - 4 bar		M07M-A4		
		Range: 0 - 10 bar		M07M-A10		
		Range: 0 - 16 bar		M07M-A16		
		Range: 0 - 25 bar		M07M-A25		
	ZR06F	Double ring wrench				
		For removing filter bowl				
			1/2" - 11/4"	ZR06F		
	ZR06K	Double ring wrench				
		For removal of spring bonnet and filter bowl				
				ZR06K		
	VST06B	Connection set				
b		Solder connections				
			1/2"	VST06-1/2B		
			3/4"	VST06-3/4B		
			1"	VST06-1B		
			11/4"	VST06-11/4B		

Spare Parts

MiniPlus FK06 Filter Combinations from 2000 onwards

Overview		Description	Dimension	Part No.
		Spring bonnet complete		
			1/2" + 3/4"	0901515
$\downarrow \downarrow \downarrow (1)$			1" + 11/4"	0901516
	2	Valve insert complete ((without filter)	
			1/2" + 3/4"	D06FA-1/2
			1" + 1/4"	D06FA-1B
(4)	3	Union seal washer (10 pcs.)		
			1/2"	0901443
			3/4"	0901444
3 00000			1"	0901445
			11/4"	0901446
	4	Blanking plug with O-r	ing R ¹ /4" (5 pc	s.)
				S06K-1/4
	5	Clear filter bowl with si		
included in 2			1/2" + 3/4"	KF06-1/2A
			1" + 11/4"	KF06-1A
	6			
			1" + 11/4"	0903128
\sim \sim			1/2" + 3/4"	0903127
6	7	Replacement filter inse		
7 -		100 µm	1/2" - 3/4"	AS06-1/2A
-5		100 µm	1" - 11/4"	AS06-1A
		Replacement filter inse		
8		50 µm	1/2" - 3/4"	AS06-1/2C
		50 µm	1" - 11/4"	AS06-1C
	8	O-ring set for filter boy	•	0004040
			1/2" + 3/4"	0901246
\[\ \ \ \ \ \ \ \ \ \ \ \ \ \ \ \ \ \			1" + 11/4"	0901499
	9	Connection set thread		VICTOR 1 (C)
			1/2"	VST06-1/2A
00			3/4"	VST06-3/4A
			1"	VST06-1A
			$1^{1}/_{4}$ "	VST06-11/4A



Ademco 1 GmbH, Hardhofweg 40, 74821 MOSBACH, GERMANY

Phone: +49 6261 810 Fax: +49 6261 81309